
## Weaving Tukutuku



These women are weaving tukutuku panels. Tukutuku panels are used to decorate wharenui (Māori meeting houses). The panels are placed between poupou (carved posts) around the walls. The coloured patterns of the panels help to tell stories.






Most tukutuku panels are made with dried stalks of plants such as toetoe. Sometimes thin pieces of wood are used. The weavers tie the stalks together. They place some stalks horizontally (going from side to side) and some stalks vertically (going up and down). The horizontal stalks are at the front of the panel and are called **kaho**. The vertical stalks are at the

back of the panel and are called **kākaho**.


The weavers weave thin strips of grass or flax over and under the stalks. They use different colours to make patterns. For example, **pīngao** is a yellow grass and **kiekie** can be bleached white or dyed black.



Each pattern symbolises (stands for) something.



The **kaokao** pattern symbolises the arms of warriors performing a haka. It also symbolises mountains and the strength and shelter of the meeting house.



The **māngōroa** pattern symbolises the stars, especially the group of stars known as the Milky Way. There is a traditional story that tells how Māui placed a shark in the night sky to form the Milky Way. (Māngō means shark; roa means long.)

It usually takes two people to make a tukutuku panel. One person weaves, and the other person sits at the back tying the ends. The weavers need to be very patient – it can take a long time to complete the hundreds of stitches in each panel.

## Weaving Tukutuku

## by Kelly Joseph

Text copyright © Crown 2017

The images on the following pages are used with permission:

22 (top) copyright © Gerrie Toko-Mikahere

22 (bottom) and 24 (kaokao) by Simon Waterfield copyright  $\ensuremath{\mathbb{C}}$  Victoria University of Wellington

23 (top left and right and middle right) and 24 (māngōroa) copyright © Sonia Snowden/ Te Papa Tongarewa Museum of New Zealand

The images on the following pages are used under a Creative Commons licence (CC BY 4.0): 23 (middle left) by Landcare Research/Peter Sweetapple from http://goo.gl/xZ28za 23 (bottom left and right) by Landcare Research/Sue Scheele from http://goo.gl/msQgea

For copyright information about how you can use this material, go to: http://www.tki.org.nz/Copyright-in-Schools/Terms-of-use

Published 2017 by the Ministry of Education PO Box 1666, Wellington 6140, New Zealand. www.education.govt.nz All rights reserved. Enquiries should be made to the publisher.

ISBN 978 1 77669 076 3 (online)

Publishing Services: Lift Education E Tū Editor: David Chadwick Designer: Simon Waterfield Literacy Consultant: Kay Hancock Consulting Editors: Hōne Apanui and Emeli Sione



These women are weaving tukutuku panels. Tukutuku panels are used to decorate wharenui (Māori meeting houses). The panels are placed between poupou (carved posts) around the walls. The coloured patterns of the panels help to tell stories.

22



## **JUNIOR JOURNAL 55**

Curriculum learning areas	English Social Sciences The Arts
Reading year level	Year 3
Keywords	Māori meeting house, Māori traditional culture, storytelling, symbolism, tukutuku, tukutuku panels, weavers, weaving, wharenui

**MINISTRY OF EDUCATION** TE TĂHUHU O TE MĂTAURANGA

New Zealand Government